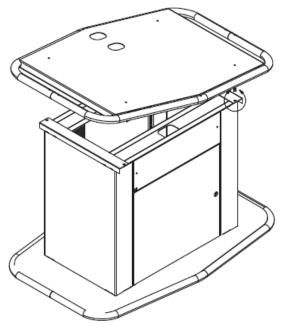
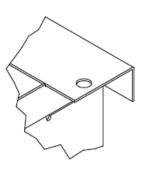
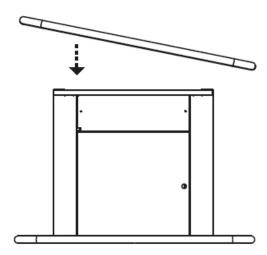


Metal S - M - L Top Installation





1. There are four bolts on the underside of the cart's top and four corresponding holes in the body of the cart.



2. Using nuts provided, secure top to base of cart.

